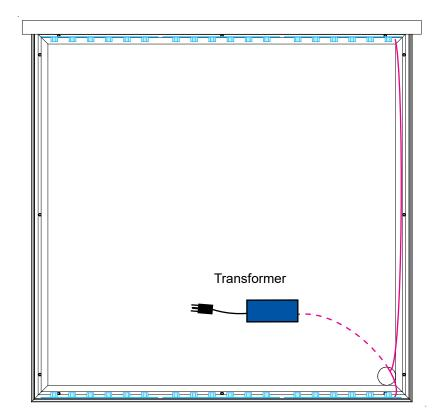
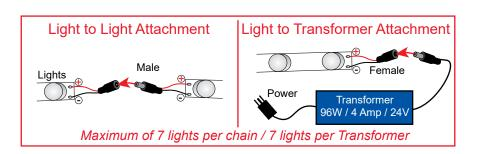


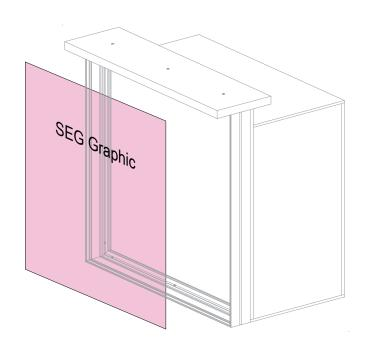
Order #XXXXX MOD-1726 Lightbox Counter

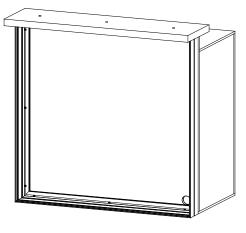
Steps:

- 1) Connect power cords to Supernova lights as shown.
- 2) Apply SEG graphic to front of lightbox. Refer to the SEG Installation general information page.



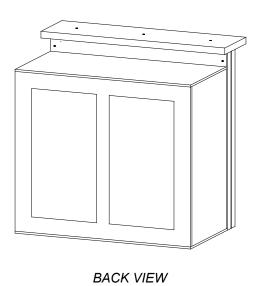






FRONT VIEW

When assembled



SETUP INSTRUCTIONS